Stainless Steel - Think about your future

made of grade 304 stainless steel - grade 316 on request

Radius slot channel.

Art. C1R: Radius slot channel

with 8 mm heelsafe slot

Art. C2R: Radius slot channel

with 20 mm standard slot

Radius slot channel with 8 mm Art. C1BDVR:

heelsafe slot and vertical edges

Art. C2BDVR: Radius slot channel with 20 mm


standard slot and vertical edges

Art. C1BDVLR: Radius slot channel with 8 mm

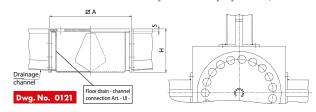
heelsafe lateral slot and vertical edges

Art. C2BDVLR: Radius slot channel with 20 mm

standard lateral slot and vertical edges



Corner unit with square top plate, with one floor drain-channel connection.



Article	DIMENSIONS IN mm			LOAD CAPACITY IN Kg	
				CONCENTRATED	DISTRIBUTED
	ØΑ	S	Н	LOAD	LOAD
* * CC 80	80	3	*	1000	10000
** CC 100	100	3	*	900	8000
CC 156	150	6	*	1000	10000
CC 206	200	6	*	1000	10000
CC 258	250	8	*	1000	10000
CC 308	300	8	*	1000	10000



* = Variable dimensions depending on the channel height = Article CC80 and CC100 are provided with blind cover

Accessories available on request.

Art. IL: 1/2" inlet socket to let water flush in

and clean the drain

Art. BCR: Reinforced edges filled

with epoxy resin - Load class D400

See page 3

Art. PL: Adjustable levelling feet Art. A90: Slot channel angle

Art. A90G: Channel with grating angle

Art. UI: Floor-drain channel connection for slot channels

Art, UIG: Floor-drain channel connection for channels with grating Art. FLC: Connection flanges for transport and installation of slot channels

Art. FLG: Connection flanges for transport and installation of channel with grating















Different types of top inner covers available on request*

* always check if it is possible to replace the standard cover with these special covers



Recommended: **INOXSYSTEM®** anticut Standard cover



Blind cover with O-ring gasket

Cowslip cover




Multi-slot cover



Customized cover



Tulip cover



Daisy cover